# Centaur Test Bed (CTB) for Cryogenic Fluid Management

Steven Sakla, Bernard Kutter, John Wall Lockheed Martin Space Systems Company, Denver, CO

Future missions such as NASA's space exploration vision and DOD satellite servicing will require significant increases in the understanding and knowledge of space based cryogenic fluid management (CFM), including the transfer and storage of cryogenic fluids. Existing CFM capabilities are based on flight of upper stage cryogenic vehicles, scientific dewars, a few dedicated flight demonstrations and ground testing. This current capability is inadequate to support development of the CEV cryogenic propulsion system, other aspects of robust space exploration or the refueling of satellite cryo propulsion systems with reasonable risk. In addition, these technologies can provide significant performance increases for missions beyond low-earth orbit to enable manned missions to the Moon and beyond.

The Centaur upper-stage vehicle can provide a low cost test platform for performing numerous flight demonstrations of the full breadth of required CFM technologies to support CEV development. These flight demonstrations can be performed as secondary mission objectives using excess LH2 and/or LO2 from the main vehicle propellant tanks following primary spacecraft separation at minimal cost and risk.

Acronyms

Actonyma	<b>)</b>
CEV	Crew Exploration Vehicle
CLV	Crew Launch Vehicle
CTB	Centaur Test Bed
DOD	Department of Defense
EDS	Earth Departure Stage
g	Earth's Gravity
INU	Inertial Navigation Unit
LAD	Liquid Acquisition Device
LEO	Low Earth Orbit
LH2	Liquid Hydrogent
LO2	Liquid Oxygen
LOI	Lunar Orbit Insertion
LSAM	Lunar Surface Access Module
N2H4	Hydrazine
PMD	Propellant Management Device
RCS	Reaction Control System
SM	Service Module
TEI	Trans Earth Injection

## I. Introduction

The high performance, reliable Centaur upper-stage vehicle has a long history of performing flight experiments using excess LO2 or LH2 propellant following completion of primary mission objectives (i.e. spacecraft separation). Most Atlas/Centaur missions have excess propellants, ranging from hundreds to thousands of lbs. This excess LH2 or LO2 propellant can provide large quantities of working fluid for CFM demonstrations. This ability to utilize excess propellant rather than providing dedicated performance and cryo dewars enables the Centaur to enact cost effective CFM demonstrations with minimal performance impact and low risk to the primary mission. Implementing the Centaur Test Bed (CTB) on the LO2 aft bulkhead separates the cryo demonstration from the primary payload, easing integration. Some examples of recent Centaur based CFM experiments include pulsed chilldown of the feedlines and main engine, low-g propellant settling and LO2 unbalanced venting. Space exploration initiatives will require new capabilities such as long-term cryogenic storage, propellant acquisition and propellant transfer. The use of the CTB can provide the overall best value for performing in-flight experiments in a low-g environment through "rideshare" opportunities by flying these experiments as secondary payloads to significantly advance CFM technology in support of NASA's space exploration initiatives and satellite refueling missions.

#### **II. CTB Overview**

The CTB concept is composed of the addition of a "receiver" bottle to the Centaur aft bulkhead, a control panel, and plumbing connecting the bottle to the LO2 or LH2 tanks, Figure 1. This receiver bottle would enable the transfer

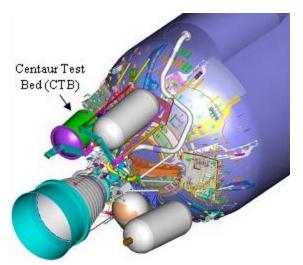


Figure 1. The Centaur Test Bed (CTB) concept offers affordable, flexible CFM demonstration satisfying NASA's near-term CFM requirements. of LO2 or LH2 from the Centaur main tanks to the CTB, storage of the cryogens on the CTB, transfer of the cryogens back to the Centaur tanks and the venting of the cryogens overboard.

The Centaur cryogens are accessed via the installation of tubing connected to the LO2 or LH2 feedlines. During the nominal mission, a redundant valve isolates the CTB system from the Centaur's propulsion hardware to minimize risk to the primary mission. Following spacecraft separation these valves are opened allowing the controlled transfer of cryogens to the CTB.

The Centaur aft bulkhead contains sufficient space for the installation of a CTB as large as 48"x 30" x 30". A CTB of this scale is large enough to adequately test most CFM requirements. Existing flight hardware of similar size is already integrated on Centaur.

For missions requiring the demonstration of alternative cryogens, e.g. LCH4, another bottle containing the cryogen could be added to the Centaur aft bulkhead. This additional bottle would be connected to the CTB, providing the source cryogen for orbital demonstration.

# **III.** CTB Benefits

The CTB is designed to advance all manner of CFM and cryo transfer technologies under zero-G or definable low acceleration. The technologies that CTB can address include:

- Liquid acquisition & propellant management devices
- Mass gauging
- Cryo transfer efficiency
- Fluid stratification & mixing
- Liquid inflow geysering
- System chilldown
- No vent fill
- Transfer coupling control
- System operation
- Long duration storage technologies
- Pressure control
- Active and passive cooling

#### **IV.** Large Scale Demonstrations

The Centaur team has taken advantage of the unparalleled recent cryo flight experience, Figure 2, including 100 flights since 1990, to refine Lockheed Martin's CFM understanding and the operation of cryogenic systems. This learning has benefited from the numerous unique mission profiles and augmented by dozens of post mission demonstrations. A partial list of the broad range of Centaur flight CFM experience is shown in Table 1. These demonstrations are used to evolve Atlas and Centaur's capability in a pragmatic, minimal risk manner.

For CFM technologies requiring large scale demonstration, the Centaur itself provides an ideal platform. CFM technologies, such as circulation, spray bars, insulation systems, and liquid acquisition, Figure 3, can be integrated directly to the Centaur and demonstrated as a ride share, or on dedicated mission. System interaction in particular will benefit from the large scale the Centaur has to offer.

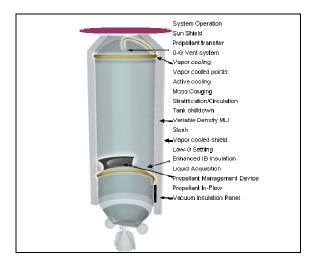


Figure 3. Centaur can provide the platform for large scale CFM demonstrations.

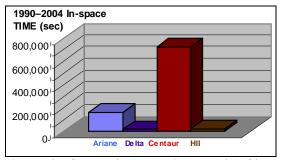


Figure 2. Centaur's long history, high-flight rate, and long-duration-mission capability results in unparalleled cryo-fluid management experience.

Table 1. Centaur	has	conduc	cted numer	ous	flight
demonstrations	of	CFM	relevant	to	cryo
transfer.					

transfer.				
Liquid Control (10 <sup>-5</sup> to 6 G's)	Long Coast Impact			
Feed System Warming & Chilldown	Pressurization Sequencing			
Propellant Pullthrough	Slosh characterization			
Ullage/Wall Thermal Effect	Vent Sequencing			
Ullage & Liquid Stratification	Pressure Collapse			
Propellant Utilization	Bubbler vs. Ullage Pres.			
Mass Gauging	Unbalanced Venting			

## V. CTB Design Overview

The CTB's primary components consist of a control panel as shown in Figure 4 and a receiver bottle shown in Figure 5. The control panel contains all of the necessary solenoid valves, pyro isolation valves and instrumentation to support the in-flight experiment. The CTB control panel module and receiver bottle would be qualified and acceptance tested as a complete system prior to installation on the vehicle. The receiver bottle consists of an inner and outer shroud. The outer shroud is used as a vapor-cooled shield to minimize boil-off losses during cryo transfer process and is also used for initial chilldown the receiver bottle prior to cryo fluid transfer.



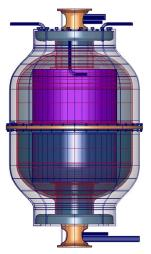


Figure 5. CTB Receiver Bottle

**Figure 4. CTB Control Panel** 

## VI. Leveraging Existing Designs

The design concept of the CTB leverages off of existing Centaur hardware and design practices in an effort to minimize design and mission risk. The CTB control panel is a modular system containing instrumentation and valving to control the flight experiment. This control panel is similar in design to the existing pneumatics panel which has been in flight service for several years. The receiver bottle is similar in size and weight to existing GHe storage and N2H4 storage bottles currently in use on the Centaur. Therefore, the bottle design and support methods for the receiver bottle are within the design, development and flight experience of the Atlas/Centaur program. Use of existing, flight-qualified cryogenic solenoid valves would also be employed in the CTB control architecture.

The recently upgraded Centaur avionics system contains sufficient battery power to support a >5 hr. CTB flight demonstration test following separation of the primary customer's spacecraft. This avionics system also has sufficient switching and control capability to support up to 10 additional solenoid control valves, numerous instrumentation transducers and pyrovalve control switches.

#### VII. Conclusion

The high performance, reliable Centaur upper-stage vehicle has a long history of performing flight experiments. This successful history along with sufficient real-estate and structural margins on the Centaur aft bulkhead can be used to provide a significant technological benefit in the advancement of CFM technologies in a micro-g environment. Furthermore, these in-flight experiments can be performed at a much lower cost than a dedicated spacecraft or mission by using "rideshare" opportunities and flying the CTB as secondary payload. The CTB can provide near-term technology benefits for NASA to advance its space exploration goals to the Moon and beyond. They can also benefit the DOD or perhaps commercial customer's to demonstrate refueling of orbiting satellite's to greatly extend satellite service life or enhance mission objectives.